

RLY

Request to Exit Station (No Touch)



- Proximity Sensor for "No Touch" Operation.
- 10-15 mm sensing distance.
- LED indication for relay active/inactive status.
- Potential Free NO relay output.
- Digital Input.
- ABS enclosure.



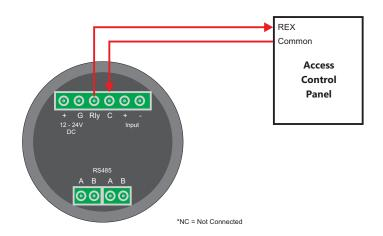
Contactless Request to Exit Button is safe, clean and undeniably the best way to release door. To operate the switch, Place your finger in proximity to the button surface. A LED Indication will indicate that the relay has been activated. Relay will activate and Exit request signal is transmitted to the connected Access Control Panel.

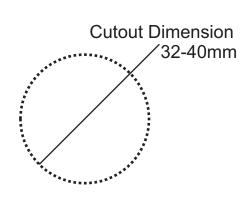
Request to Exit Button (No Touch)

Areas of Application

- Offices
- Industries
- Conference rooms

Terminal Details





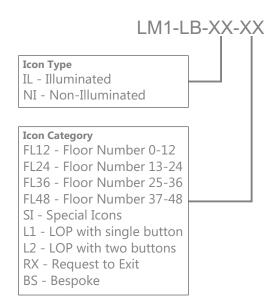
Technical Specifications

Parameter	Description
Number of Outputs	1 Potential Free Relay Output
Number of Inputs	1 Digital Input
Indication	1 LED Indication (Colour Options: Red, Green, Blue, Yellow, Amber, S. Red)
Operating Voltage	12 – 30 V DC
Installation	Surface Mounting
Dimension (w x d)	35 x 26 mm
Housing Material	ABS

Order Reference



Order Reference: Labels



Standard Stock items:

■ Request to Exit Button

Round REX Button, 1 NO Contact, 1 Digital Input, 12-30V DC operating voltage, Grey Housing, Red LED Indication. Basic Function.

Order Ref No. LM1-RO-05-R-BA

Accessories

■ Labels:

Polycarbonate Label, Black with illuminated icons, Request to Exit.

Order Ref No. LM1-LB-IL-RX

The Information in this document is subject to change without any notice and should be confirmed with the OEM.